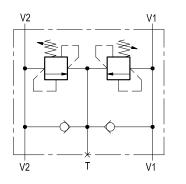


#### **RE 18308-20/04.10** 1/2 Replaces: RE 00171/02.07

# Dual cross over relief, direct acting, with anti-cavitation check valves



## VSDI-VA-80



# 05.16.05 - X - Y - Z

## Description

It relieves the inlet pressure from either one of the supply lines and it protects motors or hydraulic actuators from shocks or pressure surges induced by changes in direction or by sudden stops. The dual relief is of the cross over type, and exhausted oil is transferred to the other line (from V1 into V2 and vice-versa) to prevent cavitation. An extra tank port (T), with 2 checks, allows to make up for any drain or exhausted flow and ensures that the motor is always full.

# **Technical data**

### Hydraulic

Operating pressure	bar (psi)	up to 210 (3000)
Max. flow	l/min (gpm)	80 (21)
For relief cartridge details, see RE 18318-25 (VS-80 041105X99Z)		

Each cartridge can be individually pressure set. For best protection, the valve should be fitted as close to the actuator as possible.

#### General

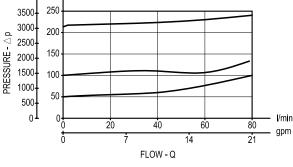
Manifold material		Aluminium
	, dependin	enough for operating pressures g from the fatigue life expected in the ur Service Network.
Weight	kg (lbs)	2.35 (5.2)
Fluid tomporature range	9C (9E)	batwaan 20 (00) and 1100 (010)

Fluid temperature range°C (°F)between -30 (-22) and +100 (212)Other technical datasee data sheet RE 18350-50	Weight	(lbs)	2.35 (5.2)
Other technical data see data sheet RE 18350-50	Fluid temperature range	°C (°F)	between -30 (-22) and +100 (212)
	Other technical data		see data sheet RE 18350-50

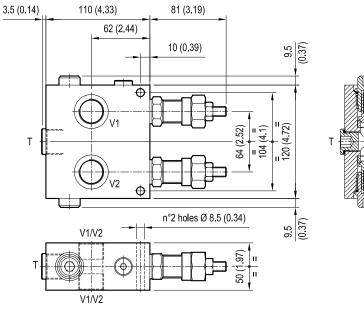
Note: for applications outside these parameters, please consult us.

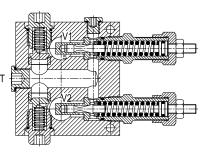
# Performance

psi bar



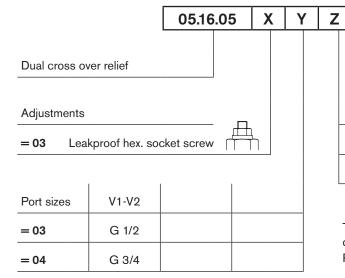
## Dimensions





mm (inches)

# Ordering code



	SPRINGS		
	Adj. pressure	Pres. increase	Std. setting
	range	bar/turn	Q <del>=</del> 5 (l/min.)
	bar (psi)	(psi/turn)	bar (psi)
= 10	30-100	12	100
	(435-1450)	(174)	(1450)
= 20	80-250	27	200
	(1160-3600)	(392)	(2900)

Tamper resistant cap code 11.04.23.003

Туре	Material number
051605030310000	R930001368
051605030320000	R930001369
051605030410000	R930001960
051605030420000	R930001370

Туре	Material number

Bosch Rexroth Oil Control S.p.A. Via Leonardo da Vinci 5 P.O. Box no. 5 41015 Nonantola – Modena, Italy Tel. +39 059 887 611 Fax +39 059 547 848 motion-control-valves@oilcontrol.com www.boschrexroth.com  $\ensuremath{\mathbb{C}}$  This document, as well as the data, specifications and other information set forth in it, are the exclusive property of Bosch Rexroth Oil Control S.p.a.. It may not be reproduced or given to third parties without its consent.

The data specified above only serve to describe the product. No statements concerning a certain condition or suitability for a certain application can be derived from our information. The information given does not release the user from the obligation of own judgment and verification. It must be remembered that our products are subject to a natural process of wear and aging.

Subject to change.