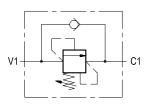


RE 18309-85/04.10 1/2 Replaces: RE 00171/02.07

Sequence, direct acting poppet type

VSQ-30



05.21.07 - X - Y - Z

Description

Initially, the flow goes to a side line connected to V1, not shown here, and energizes a first actuator until pressure increases to meet the selected valve setting; then flow opens the relief cartridge and passes from V1 to C1 energizing the second actuator connected to C1. Note that pressure at C1, i.e. the pressure needed to operate the second actuator, is additive to the relief setting of the valve. The hydraulic damping of the relief poppet provides enhanced stability at all flows. The check valve allows reverse flow, from C1 to V1.

Technical data

Hydraulic

Operating pressure	bar (psi)	up to 210 (3000)
Max. flow	l/min (gpm)	30 (8)

Pressure drop curves are shown with zero back pressure on "C1" port.

This valve is successfully employed when the pressure needed to move the secondary actuator is not very high.

General

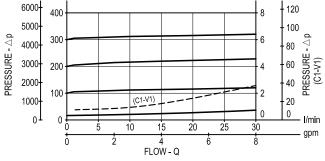
Other technical data

2			
<u>;</u>	Manifold material		Aluminium
m i n om	Note: aluminium bodies are often strong enough for operating pressures exceeding 210 bar (3000 psi), depending from the fatigue life expected in the specific application. If in doubt, consult our Service Network.		
	Weight	kg (lbs)	0.81 (1.79)
	Fluid temperature range	°C (°F)	between -30 (-22) and +100 (212)

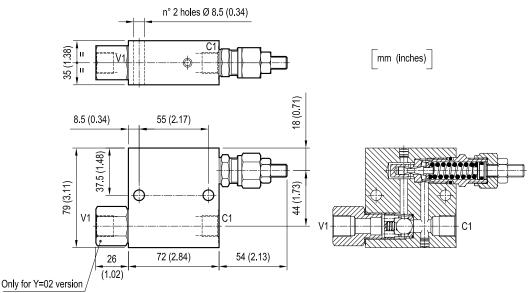
see data sheet RE 18350-50

Note: for applications outside these parameters, please consult us.

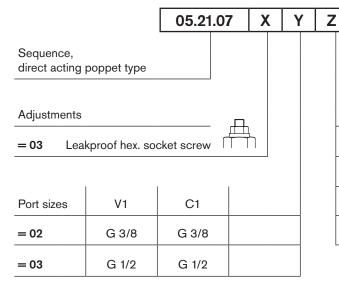
Performance



Dimensions



Ordering code



	SPRINGS				
	Adj. pressure	Pres. increase	Std. setting		
	range	bar/turn	Q=5 (l/min.)		
	bar (psi)	(psi/turn)	bar (psi)		
- 05	5-50	12	50		
= 05	(75-725)	(174)	(725)		
= 10	30-100	24	100		
= 10	(435-1450)	(348)	(1450)		
= 20	50-210	47	200		
= 20	(725-3000)	(682)	(2900)		
= 35	100-350	82	350		
= 35	(1450-5000)	(1189)	(5000)		
Tamper resistant cap code 11.04.23.003					

Туре	Material number
052107030205000	R930001418
052107030210000	R930001419
052107030220000	R930001420
052107030235000	R930001421
052107030305000	R930001423
052107030310000	R930001424
052107030320000	R930001425
052107030335000	R930001428

Bosch Rexroth Oil Control S.p.A. Via Leonardo da Vinci 5 P.O. Box no. 5 41015 Nonantola – Modena, Italy Tel. +39 059 887 611 Fax +39 059 547 848 motion-control-valves@oilcontrol.com www.boschrexroth.com

Туре	Material number
-	

 $\ensuremath{\mathbb{C}}$ This document, as well as the data, specifications and other information set forth in it, are the exclusive property of Bosch Rexroth Oil Control S.p.a.. It may not be reproduced or given to third parties without its consent.

The data specified above only serve to describe the product. No statements concerning a certain condition or suitability for a certain application can be derived from our information. The information given does not release the user from the obligation of own judgment and verification. It must be remembered that our products are subject to a natural process of wear and aging.

Subject to change.